
HIGH CAPACITY FLUSH FACE DIFFUSER

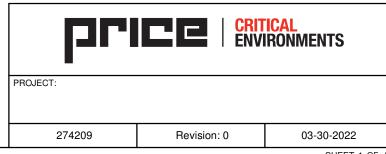
FEATURES:

- PROVIDES A LOW VELOCITY RADIAL AIR PATTERN WHILE MAINTAINING THE APPERANCE OF A CONVENTIONAL FLUSH FACE PERFORATED DIFFUSER
- FACTORY SET DEFLECTOR BLADES PROVIDE 1 OR 2-WAY AIRFLOW PATTERNS



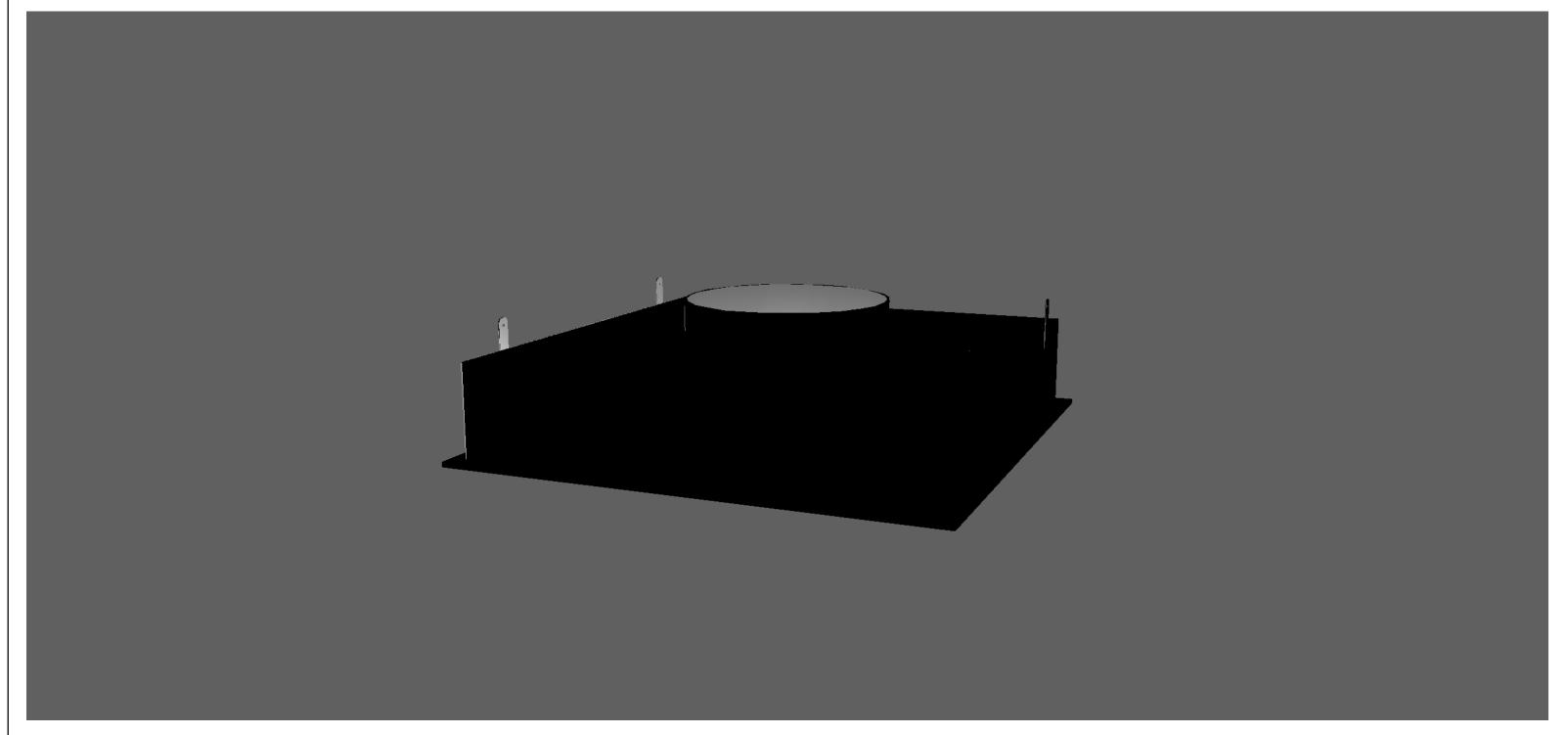


2 WAY HORIZONTAL RADIAL AIRFLOW PATTERN



HCF 🥸

HIGH CAPACITY FLUSH FACE DIFFUSER 3D INTERACTIVE MODEL



CONFIGURATION SHOWN:

24x24 UNIT SIZE 10" ROUND INLET 2 WAY HORIZONTAL RADIAL PATTERN

- USE THE SCROLL WHEEL TO ZOOM HOLD DOWN THE LEFT MOUSE TO ROTATE HOLD DOWN CTRL AND LEFT MOUSE TO MOVE

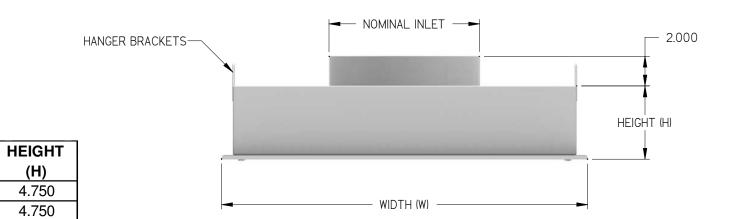


PROJECT:

274209 Revision: 0 03-30-2022

© Copyright Price Industries 2022

HIGH CAPACITY FLUSH FACE DIFFUSER CONSTRUCTION DETAILS



STANDARD CONSTRUCTION:

- SPOT WELDED PLENUM SEAMS
- STEEL PATTERN DEFLECTORS
- QUICK RELEASE 1/4 TURN FASTENERS

WIDTH

(W)

23.750

23.750

- TWO STAINLESS STEEL RETAINER CABLES PER UNIT

NOTES:

- FACTORY TOLERANCE +/- 132 (1)

PLENUM MATERIAL

NOMINAL

UNIT SIZE

24x24

24x48

- ☐ ALUMINUM
- STEEL
- ☐ STAINLESS STEEL

FACE MATERIAL

☐ ALUMINUM

PLENUM FINISH

- ☐ B12 STANDARD WHITE
- \square 2B STAINLESS STEEL MILL (ONLY AVAILABLE WITH STAINLESS PLENUM)

LENGTH

(L)

23.750

47.750

FACE FINISH

- ☐ B12 STANDARD WHITE
- ☐ B25 CUSTOM MATCHED COLOR

INLET SIZES

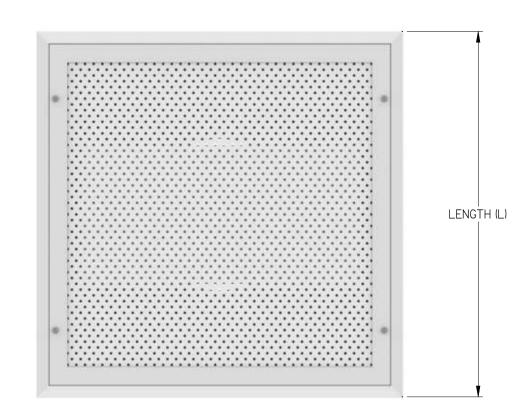
- ☐ 8" ROUND
- ☐ 10" ROUND
- ☐ 12" ROUND

AIR PATTERN

- ☐ 1 WAY HALF RADIAL PATTERN
- ☐ 2 WAY HORIZONTAL RADIAL PATTERN

OPTIONS

- ☐ CW CONTINUOUSLY WELDED VERTICAL PLENUM SEAMS, SPOT WELED INLET (NOT AVAILABLE WITH STEEL PLENUM)
- □ VCR8E BUTTERFLY DAMPER, WHITE POWDER COATED STEEL BLADES
- ☐ VCR8ESS BUTTERFLY DAMPER, STAINLESS STEEL BLADES
- ☐ AFI-50 0.5" THICK ALUMINUM FOIL-BACKED FIBREGLASS EXTERNAL INSULATION








1 WAY HALF RADIAL AIRFLOW PATTERN





2 WAY HORIZONTAL RADIAL AIRFLOW PATTERN



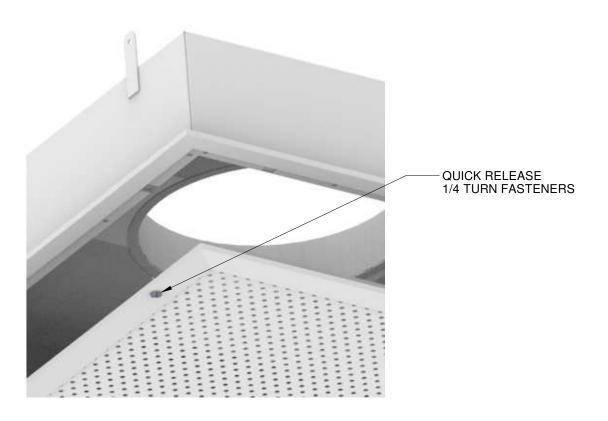
CRITICAL ENVIRONMENTS

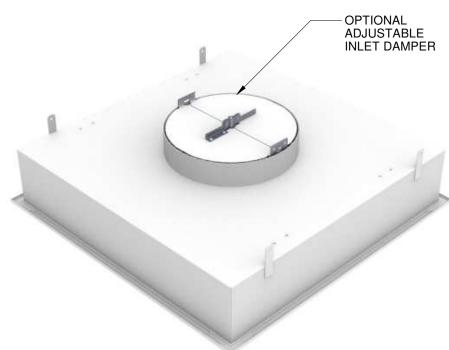
PROJECT:

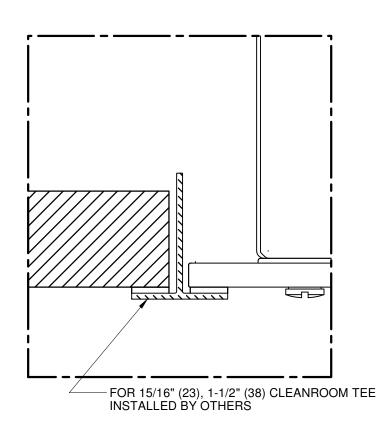
274209 Revision: 0

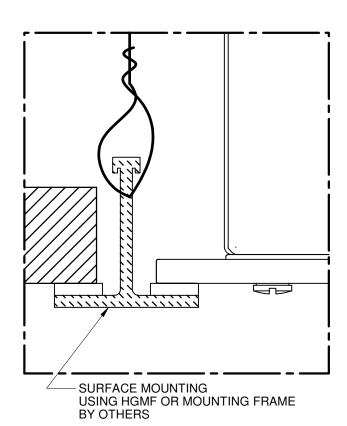
03-30-2022

HIGH CAPACITY FLUSH FACE DIFFUSER **FACE INSTALLATION & CEILING MOUNTING DETAILS**










- LAY IN CEILING INSTALLATION ONLY. UNIT SIZE DESIGNED FOR 1" WIDE T-BAR OR 1.5" WIDE T-BAR.
 FOR SURFACE MOUNT INSTALLATION ORDER SEPARATE HOSPITAL GRADE MOUNTING FRAME.
 SEE HGMF SUBMITTAL HERE.



HIGH CAPACITY FLUSH FACE DIFFUSER SUPPORTING CONTENT




CATALOGS & LITERATURE

HCF HIGH CAPACITY FLUSH FACE DIFFUSER CATALOG
HCF HIGH CAPACITY FLUSH FACE DIFFUSER PERFORMANCE DATA
HCF HIGH CAPACITY FLUSH FACE DIFFUSER PERFORMANCE DATA (METRIC)



SUBMITTALS

CEA CRITICAL ENVIRONMENTS COMPONENTS AND ACCESSORIES SUBMITTAL



MANUALS

CRITICAL ENVIRONMENTS DIFFUSERS INSTALLATION MANUAL




WEBSITE

FOR MORE INFORMATION, VISIT PRICEINDUSTRIES.COM



SPECIFICATIONS

HCF HIGH CAPACITY FLUSH FACE DIFFUSER SPECIFICATION



opyright Price Industries 2022 SHFFT 5 C